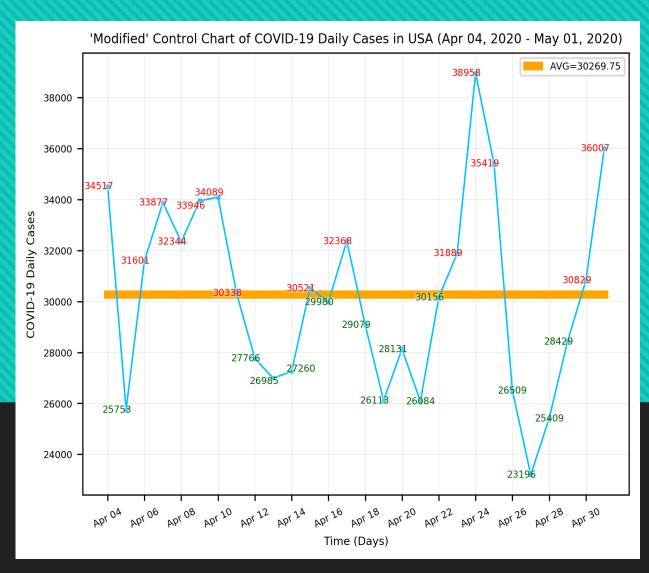
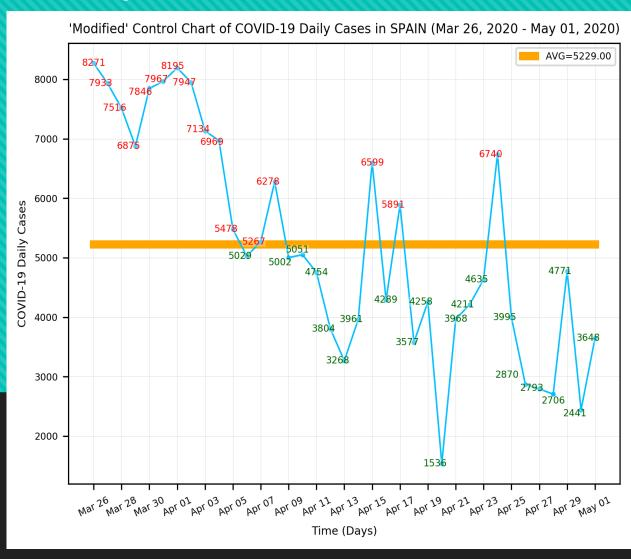
COVID-19 'MODIFIED' Control Chart Analysis

USA



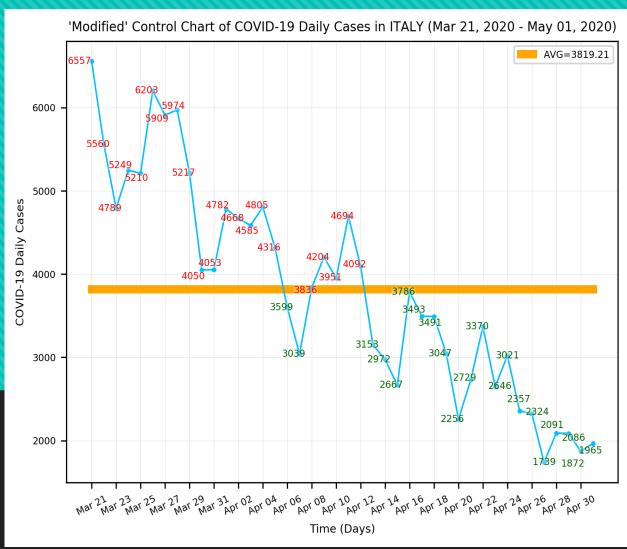
- Two points, out of three successive points, are on the same side of the centerline in Zone A or beyond.
 - The last two points (4/30/20 and 5/1/20) are both above the control line, which suggests a bad 'out-of-control' pattern for COVID-19 cases in USA.
- Four points, out of five successive points, are on the same side of the centerline in Zone B or beyond.
 - Four points (4/26/20 4/29/20) are below the control line, which suggests a good 'out-of-control' pattern for COVID-19 cases in USA during this period.

Spain



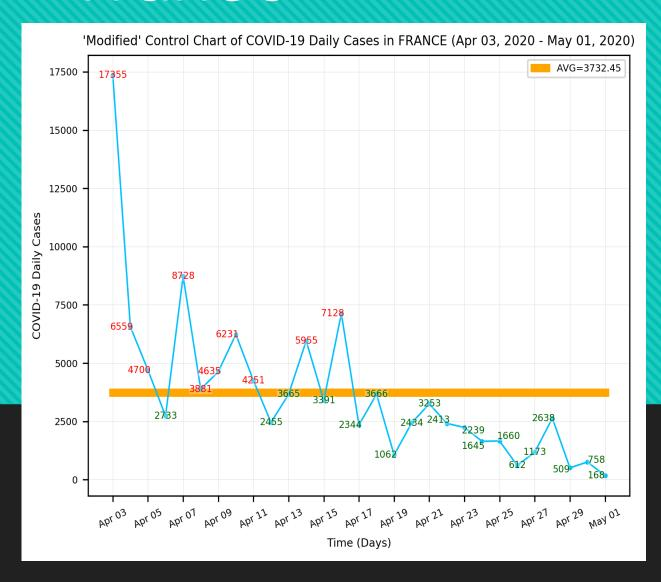
- Two points, out of three successive points, are on the same side of the centerline in Zone A or beyond.
 - o The last three points (4/29/20 5/1/20) are all below the control line, which suggests a good 'out-of-control' pattern for COVID-19 cases in Spain.
- Four points, out of five successive points, are on the same side of the centerline in Zone B or beyond.
 - The last five points (4/27/20 5/1/20) are all below the control line, which suggests a good 'out-of-control' pattern for COVID-19 cases in Spain during this period.
- Nine successive points are on one side of the centerline.
 - Nine consecutive points (3/28/20 4/05/20) are all on one side (above) of the centerline. This was a bad 'out-of-control' pattern.

Italy



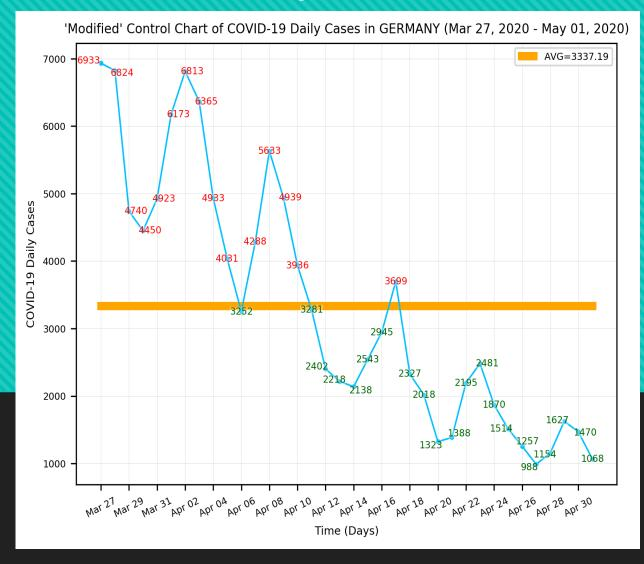
- Two points, out of three successive points, are on the same side of the centerline in Zone A or beyond.
 - The last three points (4/29/20 5/1/20) are below the control line, which suggests a good 'out-of-control' pattern for COVID-19 cases in Italy.
- Four points, out of five successive points, are on the same side of the centerline in Zone B or beyond.
 - The last five points (4/27/20 5/1/20) are all below the control line, which suggests a good 'out-of-control' pattern for COVID-19 cases in Italy.
- Nine successive points are on one side of the centerline.
 - The nine consecutive points (4/23/20 5/1/20) are all on one side (below) of the centerline. This good 'out-of-control' pattern indicates that the daily COVID-19 cases in Italy are stabilizing in a positive direction.

France



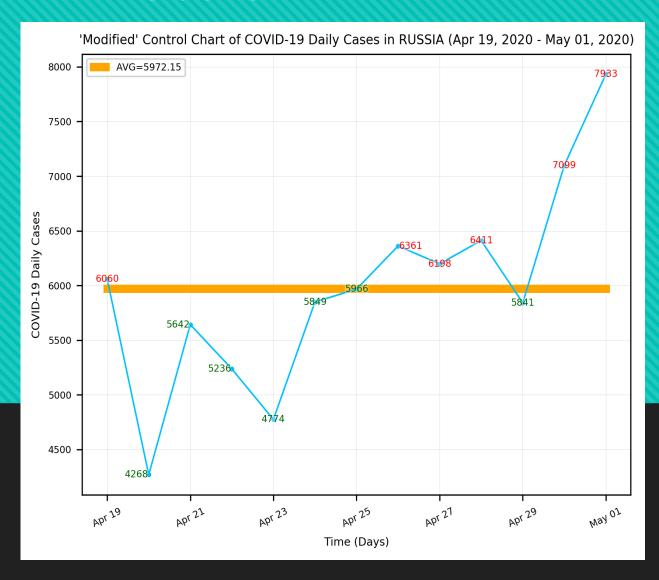
- Two points, out of three successive points, are on the same side of the centerline in Zone A or beyond.
 - o The last three points (4/29/20 5/1/20) are below the control line, which suggests a good 'out-of-control' pattern for COVID-19 cases in France.
- Four points, out of five successive points, are on the same side of the centerline in Zone B or beyond.
 - The last five points (4/27/20 5/1/20) are all below the control line, which suggests a good 'out-of-control' pattern for COVID-19 cases in France.
- Nine successive points are on one side of the centerline.
 - The nine consecutive points (4/23/20 5/1/20) are all on one side (below) of the centerline. This good 'out-ofcontrol' pattern indicates that the daily COVID-19 cases in France are stabilizing in a positive direction.

Germany



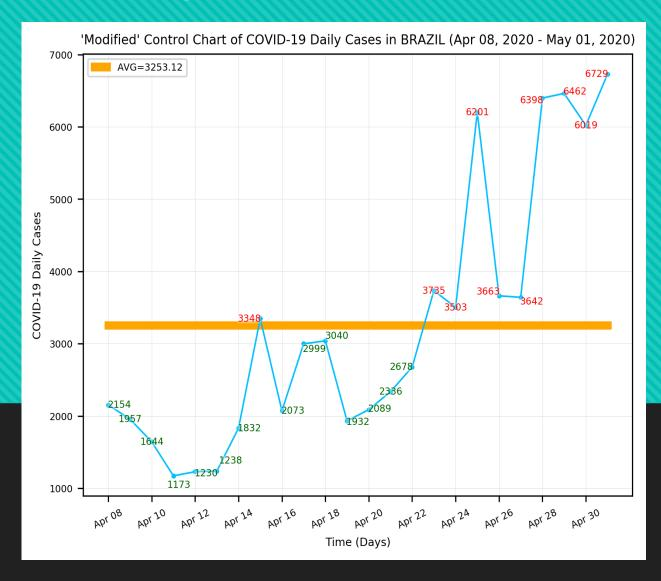
- Two points, out of three successive points, are on the same side of the centerline in Zone A or beyond.
 - The last three points (4/29/20 5/01/20) are below the control line, which suggests a good 'out-of-control' pattern for COVID-19 cases in Germany. Also, the linear trendline has a downward slope.
- Four points, out of five successive points, are on the same side of the centerline in Zone B or beyond.
 - The last five points (4/27/20 5/1/20) are all below the control line, which suggests a good 'out-of-control' pattern for COVID-19 cases in Germany.
- Nine successive points are on one side of the centerline.
 - The nine consecutive points (4/23/20 5/1/20) are all on one side (below) of the centerline. This good 'out-of-control' pattern indicates that the daily COVID-19 cases in Germany are stabilizing in a positive direction.
- There are six consecutive points, increasing or decreasing.
 - o There are six consecutive points (4/8/20 4/15/20) decreasing which indicates a good 'out-of-control' sign.

Russia



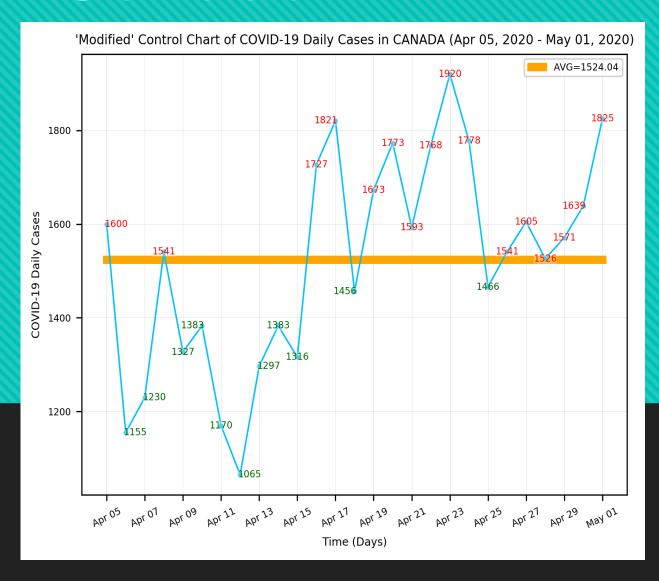
- Two points, out of three successive points, are on the same side of the centerline in Zone A or beyond.
 - o The last two points (4/30/20 and 5/1/20) are both above the control line, which suggests a bad 'out-of-control' pattern for COVID-19 cases in Russia.
- Four points, out of five successive points, are on the same side of the centerline in Zone B or beyond.
 - o Four points (4/26/20 4/28/20 and 4/30/20) are all above the control line, which suggests a bad 'out-of-control' pattern for COVID-19 cases in Russia.

Brazil



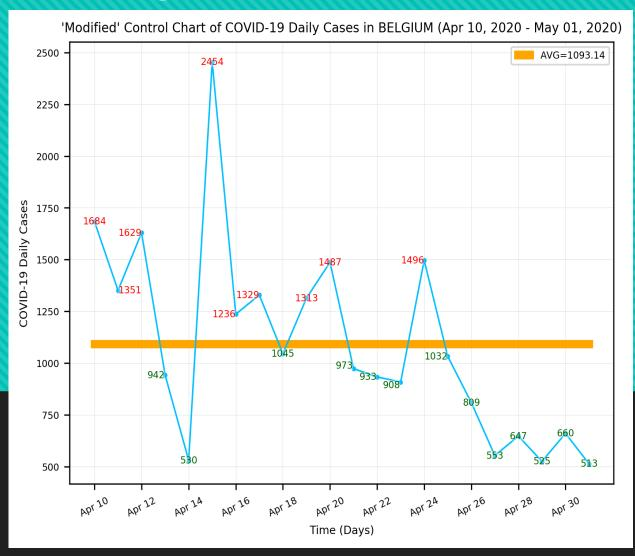
- Two points, out of three successive points, are on the same side of the centerline in Zone A or beyond.
 - The last three points (4/29/20 5/1/20) are all above the control line, which suggests a bad 'out-of-control' pattern for COVID-19 cases in Brazil.
- Four points, out of five successive points, are on the same side of the centerline in Zone B or beyond.
 - The last five points (4/27/20 5/1/20) are all above the control line, which indicates that there is a bad 'out-ofcontrol' pattern for COVID-19 cases in Brazil.
- Nine successive points are on one side of the centerline.
 - o The nine consecutive points (4/23/20 5/1/20) are all on one side (above) of the centerline. This bad 'out-of-control' pattern indicates that the daily COVID-19 cases in Brazil are stabilizing in a bad direction.

Canada



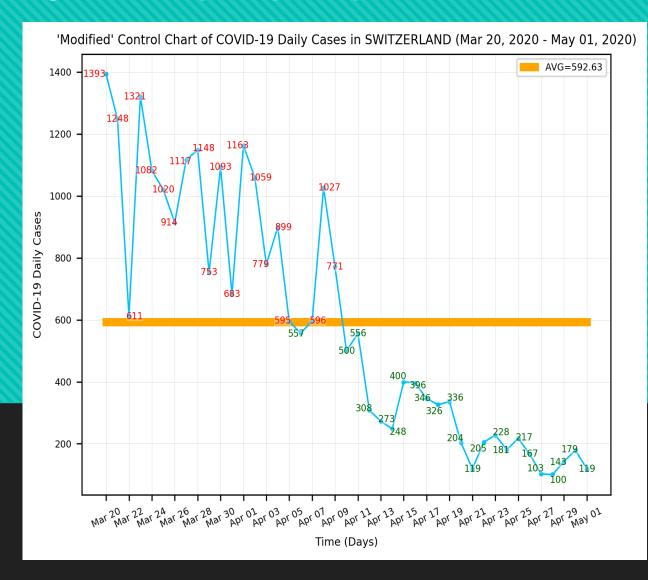
- Two points, out of three successive points, are on the same side of the centerline in Zone A or beyond.
 - The last three points (4/29/20 5/1/20) are both above the control line, which suggests a bad 'out-of-control' pattern for COVID-19 cases in Canada.
- Four points, out of five successive points, are on the same side of the centerline in Zone B or beyond.
 - The last four points (4/28/20 5/1/20) are all above the control line, which suggests a bad 'out-of-control' pattern for COVID-19 cases in Canada.

Belgium



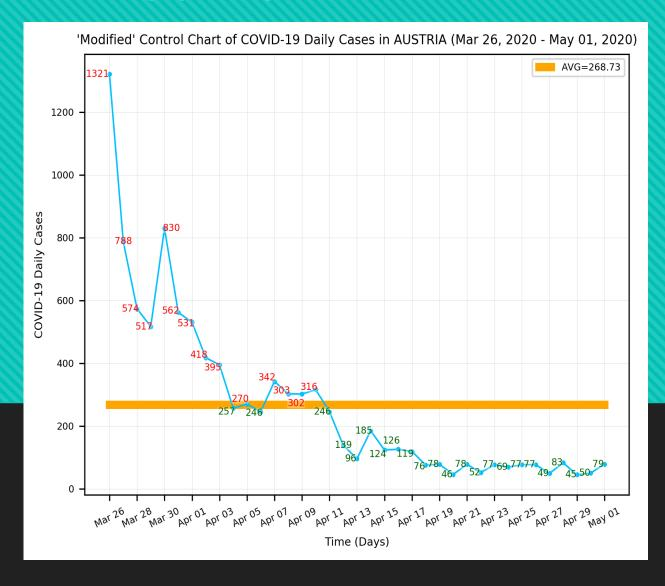
- Two points, out of three successive points, are on the same side of the centerline in Zone A or beyond.
 - The last three points (4/29/20 5/1/20) are all below the control line, which suggests a good 'out-of-control' pattern for COVID-19 cases in Belgium.
- Four points, out of five successive points, are on the same side of the centerline in Zone B or beyond.
 - The last five points (4/27/20 5/1/20) are all below the control line, which suggests a good 'out-of-control' pattern for COVID-19 cases in Belgium.

Switzerland



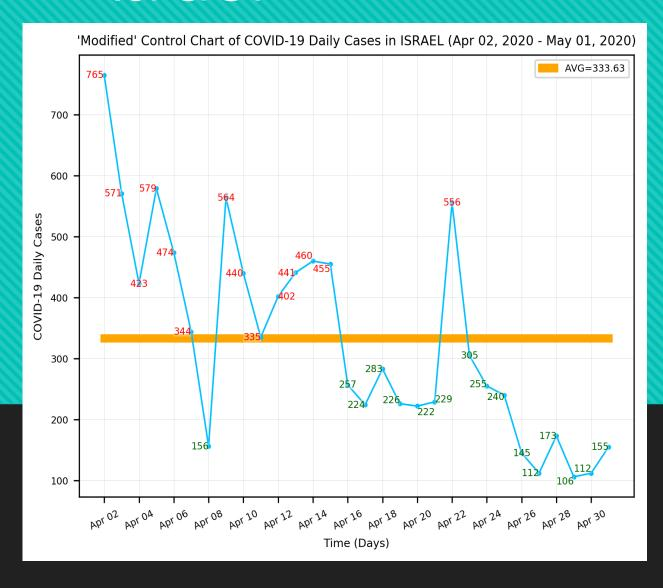
- Two points, out of three successive points, are on the same side of the centerline in Zone A or beyond.
 - o The last three points (4/29/20 5/1/20) are below the control line, which suggests a good 'out-of-control' pattern for COVID-19 cases in Switzerland.
- Four points, out of five successive points, are on the same side of the centerline in Zone B or beyond.
 - The last five points (4/27/20 5/1/20) are all below the control line, which suggests a good 'out-of-control' pattern for COVID-19 cases in Switzerland.
- Nine successive points are on one side of the centerline.
 - The nine consecutive points (4/23/20 5/1/20) are all on one side (below) of the centerline. This is a good 'out-ofcontrol' pattern and indicates that the COVID-19 cases in Switzerland are stabilizing in a positive direction.

Austria



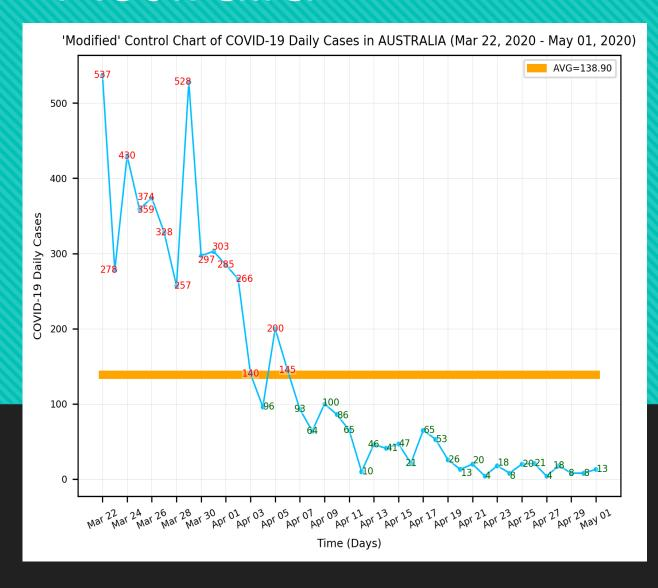
- Two points, out of three successive points, are on the same side of the centerline in Zone A or beyond.
 - o The last three points (4/29/20 5/1/20) are below the control line, which suggests a good 'out-of-control' pattern for COVID-19 cases in Austria.
- Four points, out of five successive points, are on the same side of the centerline in Zone B or beyond.
 - The last five points (4/27/20 5/1/20) are all below the control line, which suggests a good 'out-of-control' pattern for COVID-19 cases in Austria. Also, a remarkable linear trend line with a downward slope can be observed from 3/26/20.
- Nine successive points are on one side of the centerline.
 - Nine consecutive points (4/23/20 5/1/20) are all on one side (below) of the centerline. This good 'out-of-control' pattern suggests that the daily COVID-19 cases in Austria are stabilizing in a positive direction.

Israel



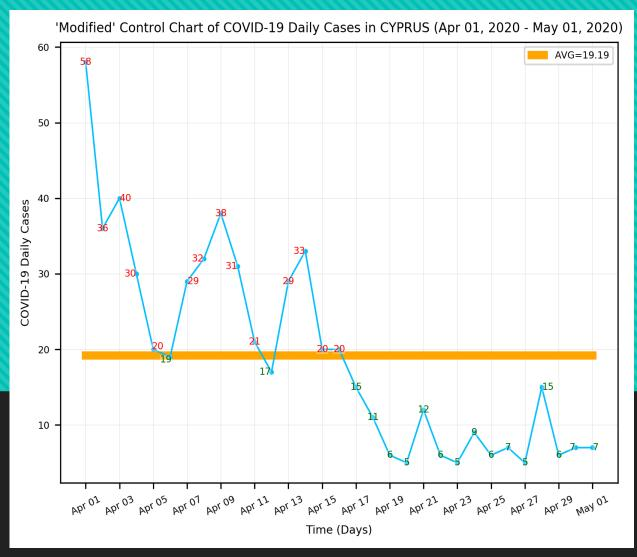
- Two points, out of three successive points, are on the same side of the centerline in Zone A or beyond.
 - o The last three points (4/29/20 5/1/20) are both below the control line, which suggests a good 'out-of-control' pattern for COVID-19 cases in Israel.
- Four points, out of five successive points, are on the same side of the centerline in Zone B or beyond.
 - The last five points (4/27/20 5/1/20) are all below the control line, which suggests a good 'out-of-control' pattern for COVID-19 cases in Israel.
- Nine successive points are on one side of the centerline.
 - Nine consecutive points (4/23/20 5/1/20) are all on one side (below) of the centerline. This good 'out-of-control' pattern suggests that the daily COVID-19 cases in Israel are stabilizing in a positive direction.

Australia



- Two points, out of three successive points, are on the same side of the centerline in Zone A or beyond.
 - o The last three points (4/29/20 5/1/20) are below the control line, which suggests a good 'out-of-control' pattern for COVID-19 cases in Australia.
- Four points, out of five successive points, are on the same side of the centerline in Zone B or beyond.
 - The last five points (4/27/20 5/1/20) are all below the control line, which suggests an 'out-of-control' pattern for COVID-19 cases in Australia. A good 'out-of-control' sign. Also, a remarkable linear trend line with a downward slope can be observed from 3/22/20.
- Nine successive points are on one side of the centerline.
 - Nine consecutive points (4/23/20 5/1/20) are all on one side (below) of the centerline. This good 'out-of-control' pattern suggests that the daily COVID-19 cases in Australia are stabilizing in a positive direction.

Cyprus



- Two points, out of three successive points, are on the same side of the centerline in Zone A or beyond.
 - The last three points (4/29/20 5/1/20) are below the control line, which suggests a good 'out-of-control' pattern for COVID-19 cases in Cyprus.
- Four points, out of five successive points, are on the same side of the centerline in Zone B or beyond.
 - The last five points (4/27/20 5/1/20) are all below the control line, which suggests a good 'out-of-control' pattern for COVID-19 cases in Cyprus. A good 'out-of-control' sign. Also, a linear trend line with a downward slope can be observed from 4/1/20.
- Nine successive points are on one side of the centerline.
 - Nine consecutive points (4/23/20 5/1/20) are all on one side (below) of the centerline. This good 'out-of-control' pattern suggests that the daily COVID-19 cases in Cyprus are stabilizing in a positive direction.